## **USMS** Mission

To promote health, wellness, fitness, and competition for adults through swimming.



#### **USMS ANNUAL MEETING**















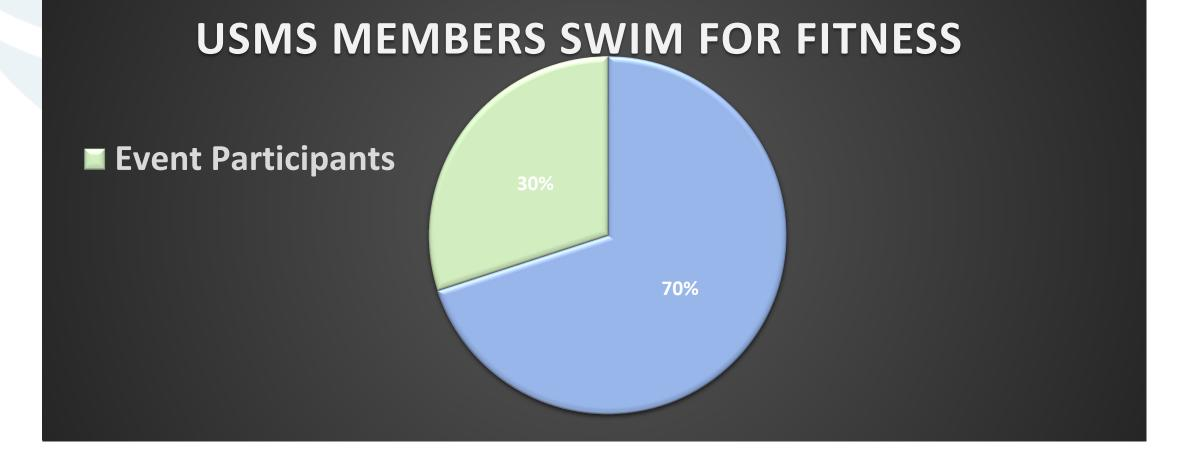






USMS Meet Participation						
	2022 YTD	2021	2019			
Meets with results	256	260	493			
Total meet participants	20,377	12,987	37,027			
Unique participants	10,145	6,845	15,297			
Splashes (swims in meets)	91,829	57,081	163,063			
Splits recorded	269,463	158,281	490,807			







## **Retention Rates**

	1st Year Member Event Participant	1st Year Member No Event	Renewing Member Event Participant	Renewing Member No Event	Total by age demo
Kids (18-29)	<mark>46%</mark>	<mark>36%</mark>	72%	<mark>52%</mark>	<mark>46%</mark>
Mids (30-49)	<mark>59%</mark>	<mark>45%</mark>	83%	66%	<mark>60%</mark>
Core (50-69)	<mark>66%</mark>	<mark>54%</mark>	92%	79%	75%
Seniors (70+)	73%	59%	94%	83%	83%
Total - by					
event					
participation	<mark>57%</mark>	<mark>45%</mark>	87%	73%	

Three Largest Age Groups 1987: 25-39

2021: 50-64



# Club Stats:

~ 1000 clubs and workout groups
➢ only 230 are Gold Clubs
➢ most don't require or suggest joining USMS unless swimming in an event

- Top 31 Clubs have 200 or more swimmers nearly 20% of membership are affiliated with these 31 clubs
- 2/3 of membership swim on a club of 50+ swimmers



• Club Development Support, Consulting, and Grants



August 31, 2012

Kevin Eklund President San Ramon Valley Livermore Aquatics P.O. Box 973 San Ramon, CA 94583

\*\*\* Letter of Understanding \*\*\*

Dear Kevin:

In response to San Ramon Valley Livermore Aquatics' (SRVLA) request for financial assistance to start a Masters swimming program, The Pacific Masters Local Swimming Committee (PacMasters) has voted to provide \$3,600 of funding. This amount is expected to fund the program's entire coach and pool expense for the first 2 months of operations, two-thirds of these expenses for months 3 and 4, and one-third of coach and pool expenses for the 5<sup>th</sup> and 6<sup>th</sup> months of operation. The conditions under which this financial assistance is being provided are as follows:

#### **Testing Club Development**

Truckee, CA

#### Durham, NC

Melbourne, FL

Glendale, CA

Ocala, FL

Spokane, WA

Lexington, KY

Wellington, FL

Orlando, FL

Greensboro, NC

Spearfish, SD

Center Grove, IN

Asheville, NC

Calabasas, CA

Boise, ID

Birmingham, AL



### LOCAL FOCUS

Year	Assets	Revenue	Expenditures
2019	\$2,206,216	\$ 820,936	\$864,048
2020	\$2,364,740	\$626,559	\$464,997
2021	\$2,802,637	\$808,297	\$295 <i>,</i> 892

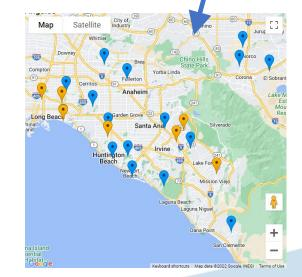








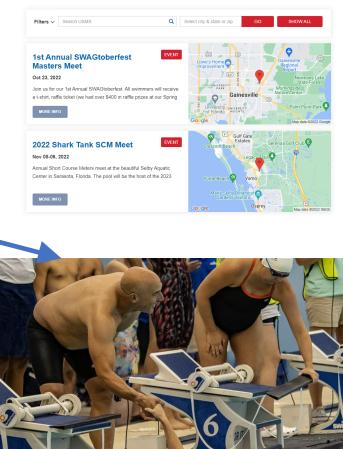




Calendar of Swimming Events

Find a swim event near you

#### Filter by





ARION, ALO, P

LOIUNAUTERS